Modern Broadcast Transmitters for Medium and Short Wave

Product Information



Founded in 1847, Siemens, whose employees number over 320 000, 98 000 of them outside the Federal Republic of Germany alone and whose yearly sales amounted to 29 thousand million DM, is one of the biggest electronics firms in the world.

The first transmitters for telecommunication went into service in 1920. The required amplifier tubes and components are largely manufactured in our own works. The Siemens Components Group alone, has 27 000 employees.

This delivery program presents a survey of our new radio broadcasting transmitters for short wave and medium wave with an output power of 5 to 100 kW, all of them functioning according to of pulse duration modulation.

Medium Wave Broadcast Transmitters

Features of Broadcast Transmitters

- Fault memory
- Power reduction
- Automatic recycling
- High efficiency
- No modulation transformer
- Easy installation
- High reliability
- In accordance with CCIR and IEC recommendation

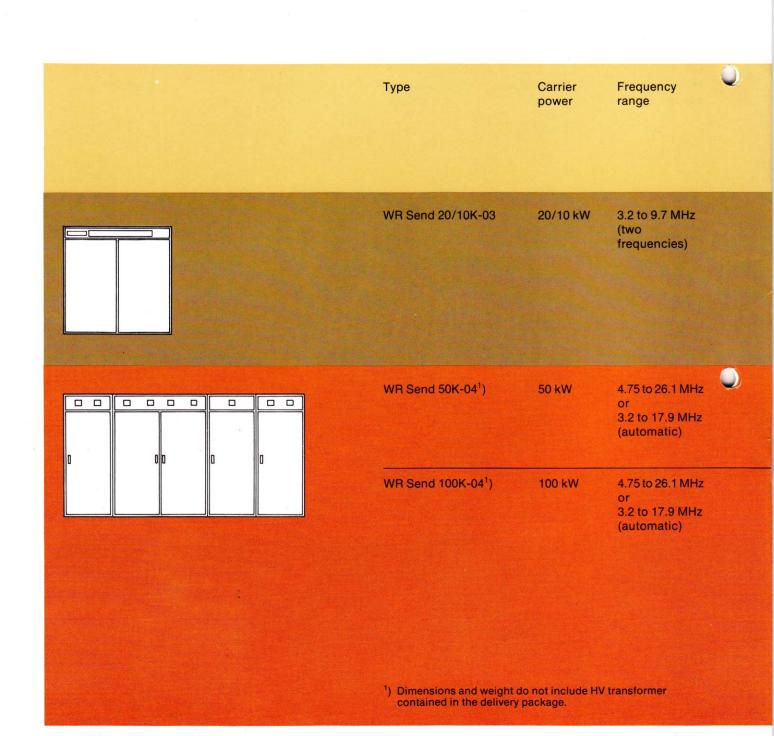




10 kW Broadcast Transmitter

	TO KW Broadcast Transmitter					
0	Power supply	Dimensions width/ depth/ height	Approx. weight	Tubes	Cooling	
	380/220 V 50/60 Hz 16 kVA	1260/ 840/ 1830 mm	700 kg	1 x RS2015CL 1 x RS2014CL	forced air	
	380/220 V 50/60 Hz 31 kVA	1260/ 840/ 1830 mm	780 kg	1 x RS2015CL 1 x RS2014CL	forced air	
0	380/220 V 50/60 Hz 50 kVA	1800/ 840/ 1830 mm	950 kg	2 x YL1500	forced air	
	380/220 V 50/60 Hz 130 kVA	4000/ 1800/ 2040 mm	3500 kg ¹)	2 x RS1084CJ	vapor cooling - and forced air	
	380/220 V 50/60 Hz 230 kVA	4000/ 1800/ 2040 mm	3600 kg ¹)	2 × RS2054SK 1 × RS1072C	vapor condensation cooling and forced air	

Short Wave Broadcast Transmitters

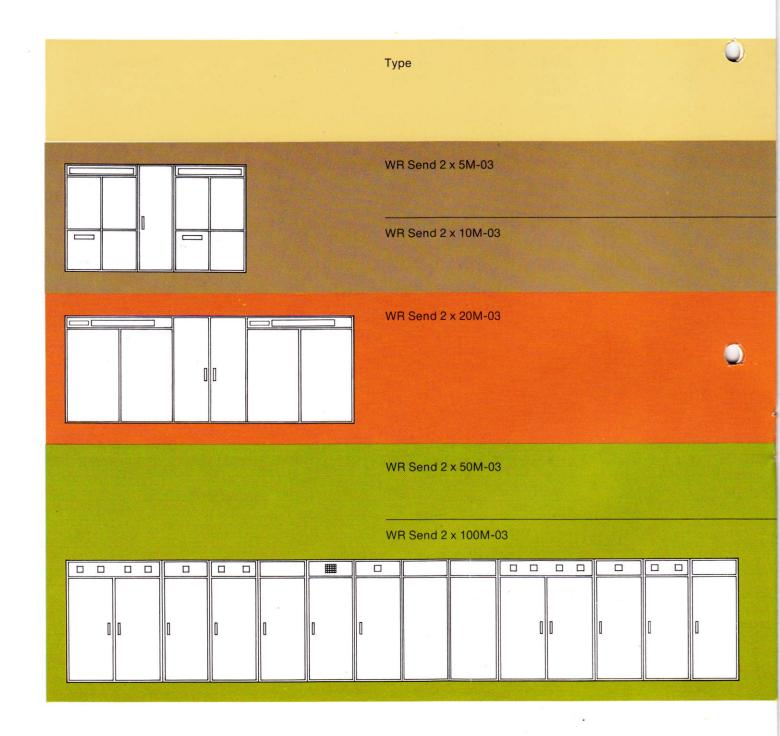




20 kW Broadcast Transmitter

Power supply	Dimensions width/ depth/ height	Approx. weight	Tubes	Cooling
380/220 V 50/60 Hz 50 kVA	1800/ 840/ 1830 mm	950 kg	2 x YL1500	forced air
380/220 V 50/60 Hz 130 kVA	4000/ 1800/ 2040 mm	3500 kg ¹)	2 x RS1084CJ 1 x RS1072C	vapor cooling and forced air
380/220 V 50/60 Hz 250 kVA	4000/ 1800/ 2040 mm	3600 kg ¹)	2 x RS2054SK 2 x RS1072C	vapor condensation cooling and forced air
	380/220 V 50/60 Hz 50 kVA 380/220 V 50/60 Hz 130 kVA	380/220 V 1800/ 50/60 Hz 840/ 50 kVA 1830 mm 380/220 V 4000/ 50/60 Hz 1800/ 130 kVA 2040 mm	380/220 V 1800/ 950 kg 50/60 Hz 840/ 50 kVA 1830 mm 380/220 V 4000/ 3500 kg¹) 50/60 Hz 1800/ 130 kVA 2040 mm 380/220 V 4000/ 3600 kg¹)	380/220 V 1800/ 950 kg 2 x YL1500 380/220 V 8400/ 50 kVA 1830 mm 380/220 V 4000/ 3500 kg¹) 2 x RS1084CJ 1 x RS1072C 380/220 V 4000/ 3600 kg¹) 2 x RS2054SK 2 x RS1072C

Medium Wave Broadcast Transmitters with Combining Unit





0	Carrier power	Dimensions width/ depth/ height	Tubes	Cooling
	10/5 kW	3000/ 840/ 1830 mm	2 x RS2015CL 2 x RS2014CL	forced air
	20/10 kW	3000/ 840/ 1830 mm	2 x RS2015CL 2 x RS2014CL	forced air
•	40/20 kW	4800/ 840/ 1830 mm	4 x YL1500	forced air
	100/50 kW	11200/ 1800/ 2040 mm	4 x RS1084CJ	vapor cooling and forced air
	200/100 kW	11200/ 1800/ 2040 mm	4 x RS2054SK 2 x RS1072C	vapor condensation cooling and forced a

Siemens Transmitters throughout the World

Sales Program

AM Broadcast Transmitters Medium wave and short wave

Parallel Coupling Network

for parallel connection of two AM transmitters to double the power output or to operate the second transmitter in ''stand-by''.

Automatic change-over equipment.

Monitoring Systems for supervision and measuring


Dummy Loads

Power range from 5 kW to 100 kW

Mobile station



Antenna for mobile station





Series production of broadcast transmitters

Antenna Systems

Omnidirectional and directional antenna systems as well as matching units, RF-power cables, open wire feeders, baluns and antenna switching devices.

Measuring Instruments

Complete measuring set-ups.

Power Plants

Power supplies and distribution boards as well as emergency power plants.

Radio Links VHF and UHF (FM)


for the Transmission of radio program and telecommunication channels.

Studio Equipment Mobile Broadcast Stations

Installation of transmitters, antennas, generator sets, studio equipment, program and communication link on trailers and vehicles.

Planning of complete Radio Broadcast Stations Installation, Commissioning and Maintenance

Control desk



Terms of delivery and rights to change design reserved. Siemens AG Dept. RS V SA St. Martinstraße 76 D-8000 München 80 Germany Tel. 089-4 13 31 Tx. 523067